

General Specifications

Maximum Capacity	10000 U.S. Pounds
Lowered Height	
Raised Height	
Locking Bar Height	
Overall Width	
Overall Length	
Rearward Movement	
Motor	1 Hp, 115 Volt, 1 phase, 60 Hz

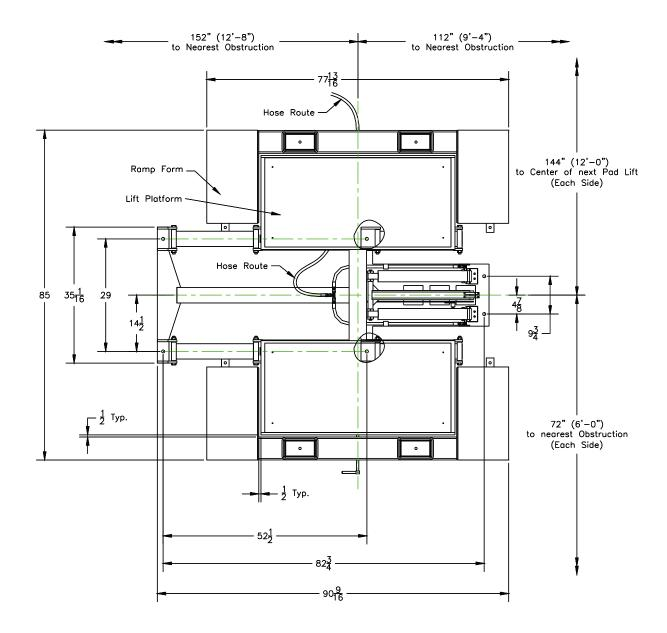
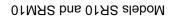
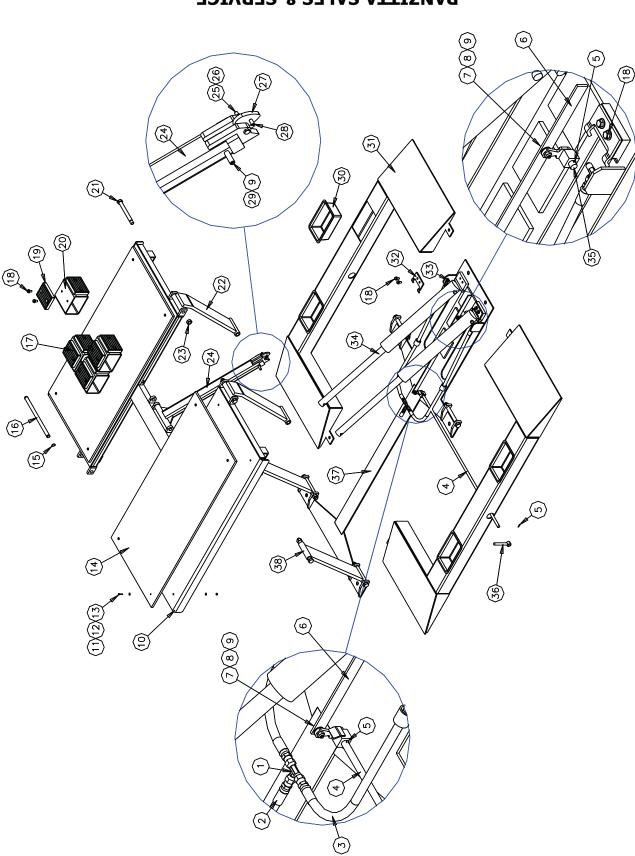


Fig. 1 General Layout

PANZITTA SALES & SERVICE 72 George Avenue Wilkes-Barre, PA 18705 570-822-6720 800-822-6720 www.panzittasales.com

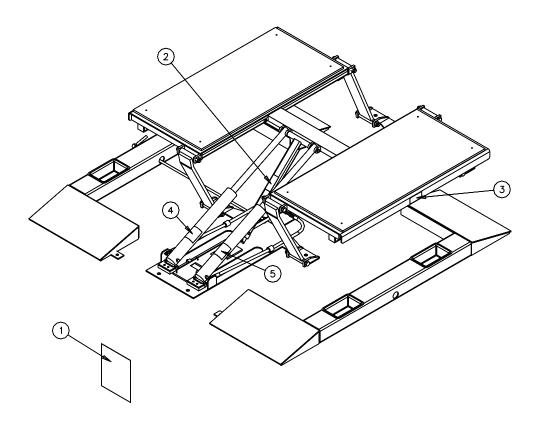
Rev 6/6/06

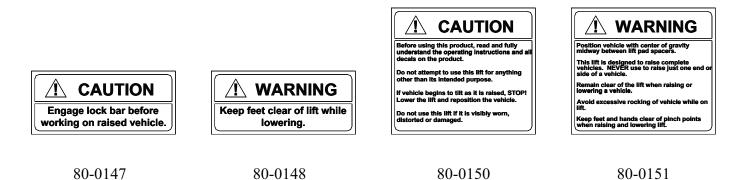




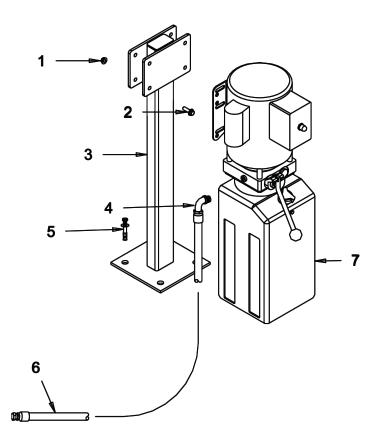
3R10-005

ITEM #	PART #	QTY/LIFT	DECSRIPTION	
1	60-0105	1	#6 JIC Male Branch Tee	
2	62-0011	1	20 Foot x 3/8" Hydraulic Hose, #6 JIC Female Ends	
	62-0011-30	1	30 Foot x 3/8" Hydraulic Hose, #6 JIC Female Ends	
3	62-0012	2	38 inch x 3/8" Hydraulic Hose, #6 JIC Female Ends	
4	SR-0100	1 (SRM10 only)	Lock Release Rod Weld	
5	SR-0122	3 (SRM10 only)	5mm x 19mm Roll Pin	
6	SR-0103	1 (SRM10 only)	Lock Release Bar	
7	SR-0123	2 (SRM10 only)	8mm x 12.7mm Shoulder Bolt	
8	SR-0112	2 (SRM10 only)	8mm Flat Washer	
9	SR-0113	3 (SRM10 only)	M6 Nylon Locknut	
10	03-0383	1	Platform Weld	
11	028-161	8	#10-24 x 1 Pan Head Screw	
12	108-024	16	#10 Flat Washer	
13	055-127	8	#10-24 Nylon Locknut	
14	10-0025	2	Rubber Pad	
15	SR-0121	2	19mm External Snap Ring	
16	73-0934	1	Main Pivot Pin	
17	01-0235	4	Spacer Block Assembly	
18	B1153	20	M10 x 19mm Hex Flange Head Screw	
19	482365	8	Rubber Lift Pad	
20	74-0239	4	Spacer Tube	
20	SR-0124	8	Leg Pivot Bolt, 19mm x 155mm with M18 Thread	
22	03-0382	2	Front Leg Weld	
23	SR-0114	8	M18 Nylon Locknut	
23	03-0384	1	Lock Leg Weld	
25	028-077	1 (SR10 only)	1/4-20 x 2 Hex Head Capscrew	
26	055-160	1 (SR10 only)	1/4-20 Nylon Locknut	
27	71-0273	1 (SR10 only)	Lock Release Cam	
28	061-081	1 (SR10 only)	1/4 x 1 1/4 Roll Pin	
29	SR-0115	1 (SRM10 only)	Lock Release Pin	
30	SR-0125	4	Lug Nut tray	
31	03-0392	2	Ramp Weldment	
32	73-0769	2		
33		2	Cylinder Retainer	
	SR-0116	2	Union Elbow 1/4 NPT x #6 JIC Male	
34 35	63-0022		Hydraulic Cylinder, 2 ¼ x 18	
	SR-0101	1 (SRM10 only)	Linkage Weld	
36	SR-0102	1 (SRM10 only)	Lock Release Handle	
37	03-0385		Base Weld	
38	03-0381	2	Rear Leg Weld	
	SR10-001	1	Height Adapter Kit (4 pieces item 17)	
	SR10-002	1	Hose and Fitting Kit (includes items 1, 2, 3, and 33)	
	SR10-003	1	Hardware Box, Models SR10 and SRM10	
	SR10-004	1	Literature Pack, Models SR10 and SRM10	





DESCRIPTION ITEM QTY PART NO. ALI Warning Placard, Low Rise 485412 1 1 2 80-0147 **Caution Decal** 1 3 2 80-0148 Warning Decal 4 1 80-0150 **Caution Decal** 5 80-0151 Warning Decal 1



ITEM	QTY	PART NO.	DESCRIPTION
1	4	4100237	5/16-18 Hex Flange Nut
2	4	A1069	5/16-18 x 1 Hex Flange Head Bolt
3	1	03-0196/03-0389	Power Unit Stand / 7 Foot Stand
4	1	16167	9/16 O Ring x 37 Deg. Elbow
5	4	68029	Anchor Bolt, 1/2 x 3 1/2" Ig
6	2	62-0011 or 62-0011-30	3/8" Hydraulic Hose x 20'lg or 30'lg
7	1	67010	AC., Power Unit 60Hz

Rev 6/6/06